

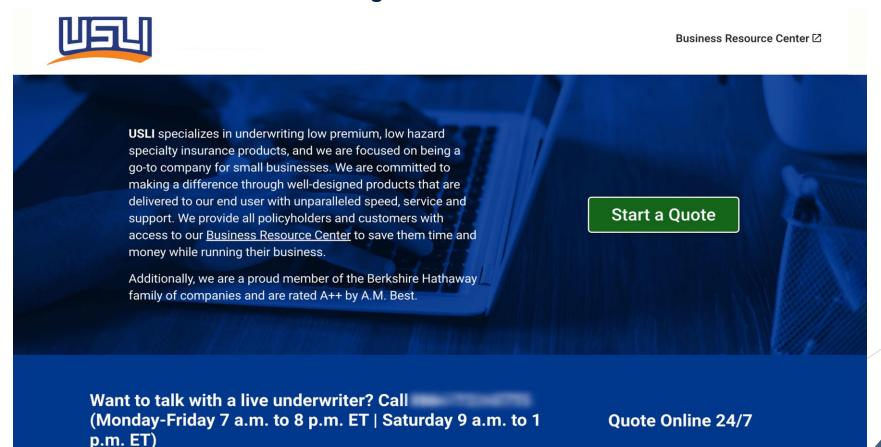
Gateway Specialty Insurance& USLI Retail Web Quoting

HOW TO GET THE MOST OUT OF THE EXPERIENCE

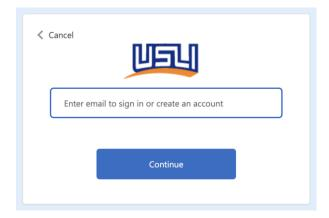
Accessing the New USLI Portal

You can access the USLI Online Rater within Gateway Specialty's website. Click the "Quote Now" then "Licensed Insurance Agent" to be redirected to the new landing page.

Click the "Start a Quote" button to begin



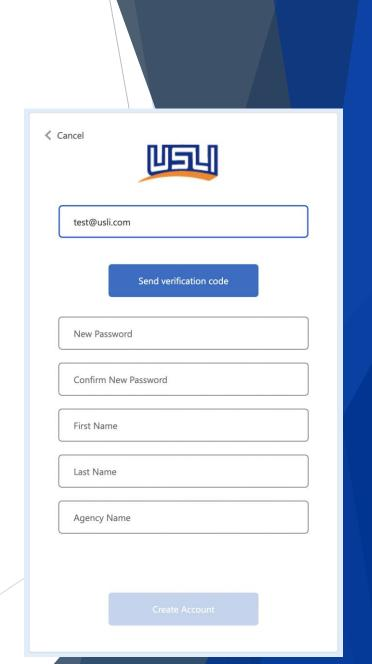
Enter Email



Verify Email

- Returning Users
 - Verify the email previously used to sign into the old quoting portal and follow the prompts
- New User
 - Verify the email, create a password and create your profile

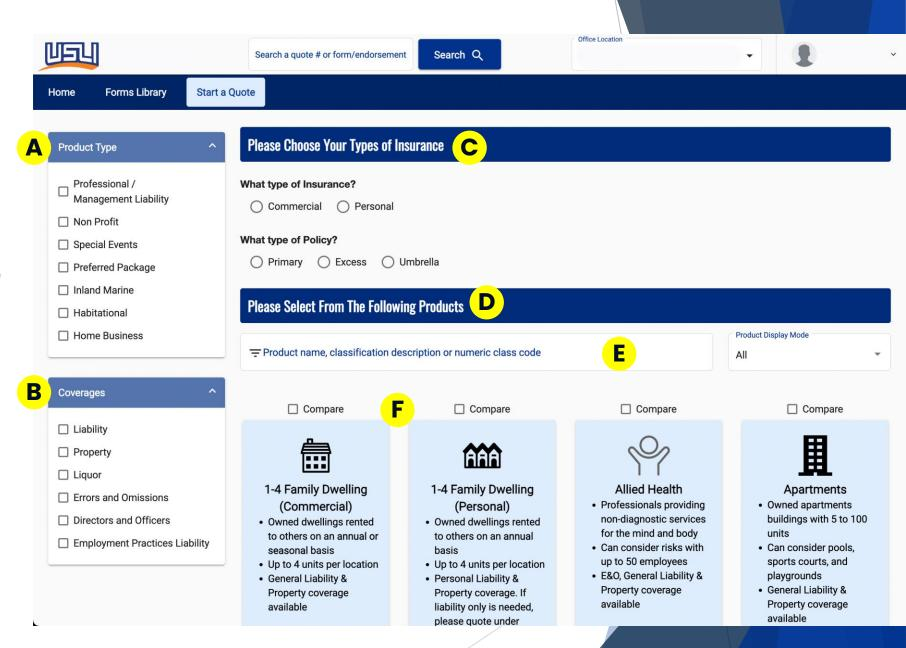
Completing this one-time verification process ensures your experience will be secure!



New Enhancements

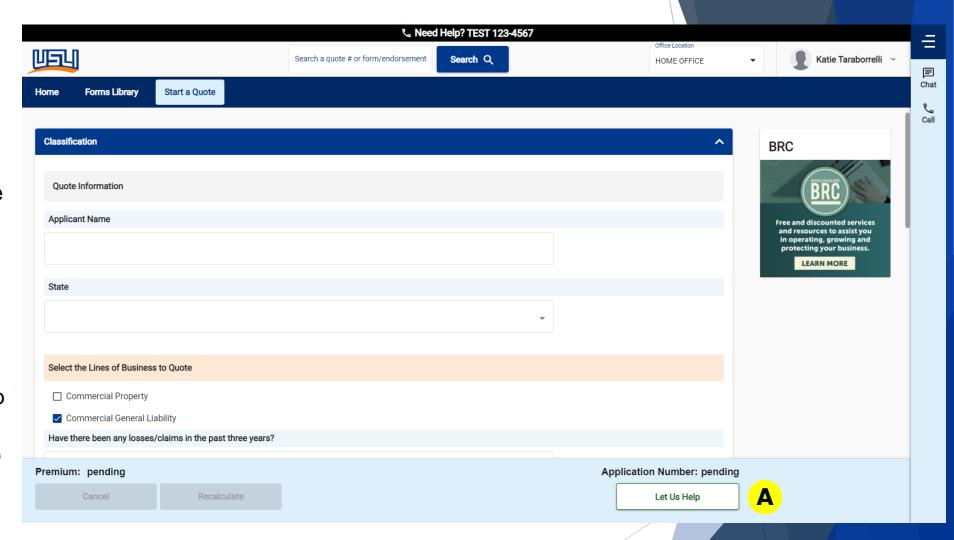
- A-C Ability to filter so you can find what you're looking for quickly and easily
 - Product descriptions shown to make selecting the right product simple
 - E Search feature to show all relevant available products
 - F Click the Compare box to determine which product is best for you

Choosing the right product is easier than ever!



Start a Quote

- Select Start Quote on the product that best suits your needs, and complete the key rating and eligibility questions
- A Let Us Help
 Did you get stuck? Have
 questions? Let us help
 you! Click "Let Us Help" to
 call or live chat with an
 underwriter from 7 a.m. to
 8 p.m. ET



You Have a Quote!

A Once you answer the key rating and eligibility questions, the premium will be displayed

Some enhancements include:

- B Open Quote Letter Button: includes pre-filled application
- C Finish Eligibility: Option to answer all prior to bind questions
- Share Quote: Ability to email multiple parties at once
- E Chat or Call: Contact an underwriter for assistance

To bind coverage, please send a request to Gateway Specialty!

